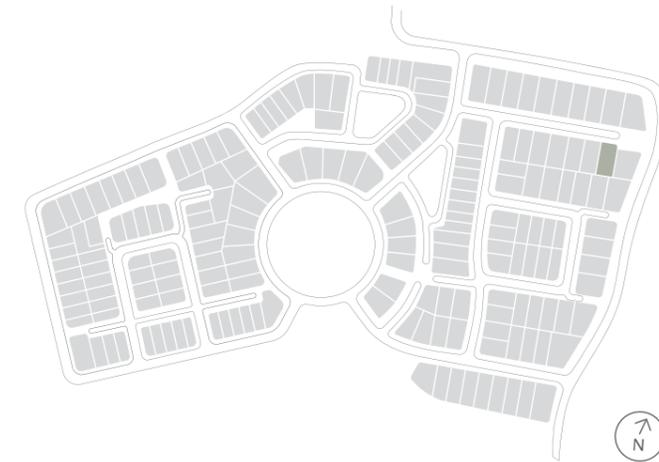


House Type NE06A

Why live
without?



Lot 3 Hewitson Court
Gledswood Hills

Lot 3 Hewitson Court Gledswood Hills



Artist impression

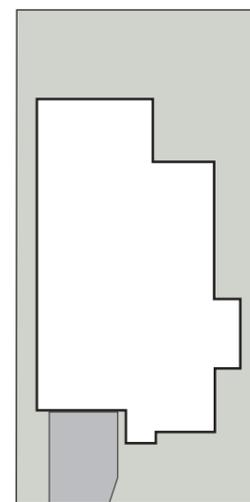
House Type NE06A F1

4 2 2

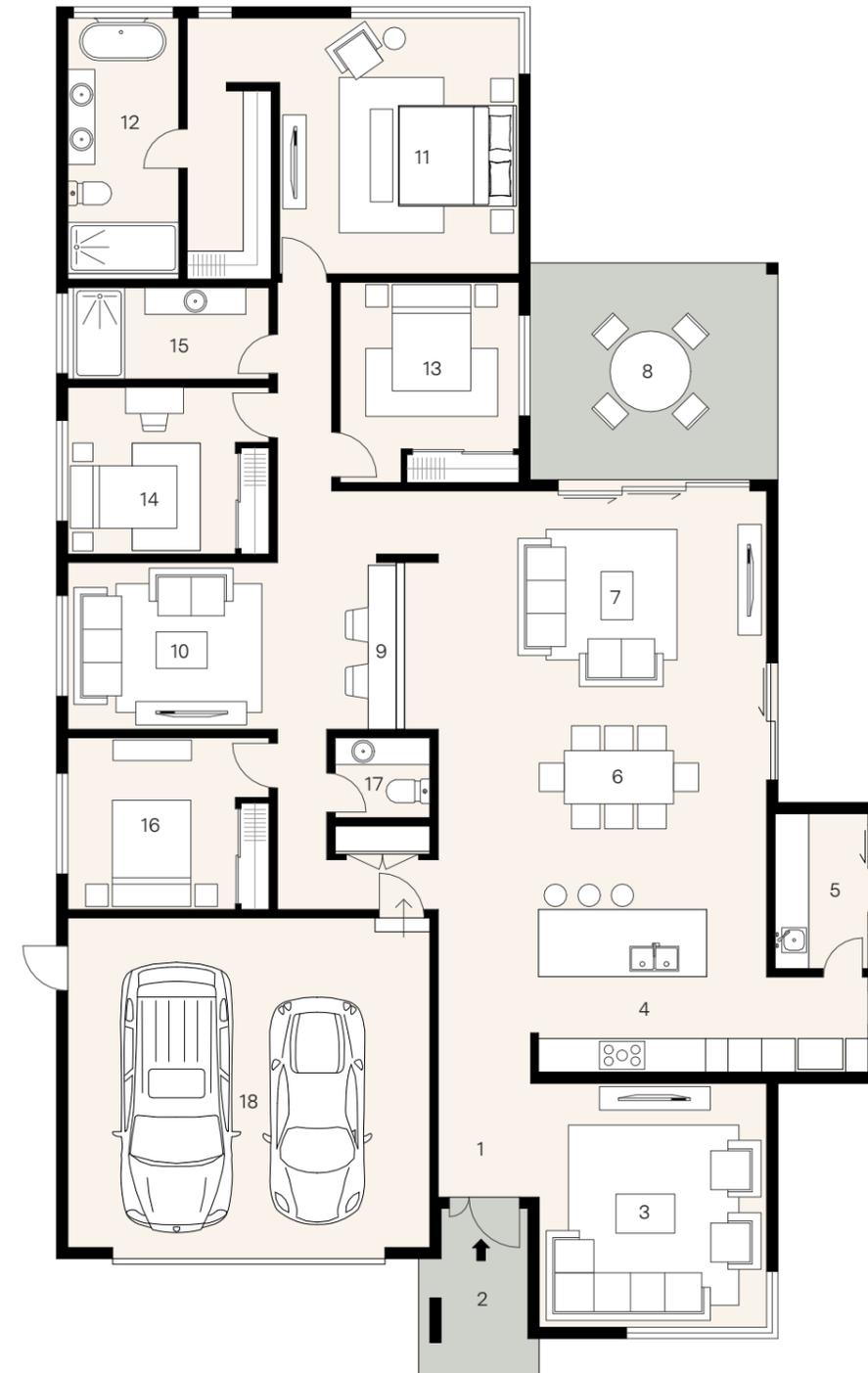
House size 282m² — Land size 600m²

At Norman Estates, a curated collection of elegant SHAWOOD homes pair human-centric design and ingenious engineering for ultimate liveability. These homes have been designed by Sekisui House to work in harmony with each other and the surrounding landscape.

This unique SHAWOOD home features an intuitive floorplan that maximises movement between the integrated living zones and generous outdoor alfresco area. An intelligent combination of form and function, this generously proportioned single storey home has been luxuriously appointed with premium appliances and finishes. Striking architectural features such as soaring raked ceilings and flawless square set finishes take this family home to another level.



Hewitson Court



1.	Entry	
2.	Porch	1.6 x 3.0
3.	Lounge	4.1 x 4.4
4.	Kitchen	6.0 x 2.9
5.	Laundry	1.7 x 2.8
6.	Dining	5.9 x 3.2
7.	Living	5.9 x 4.2
8.	Alfresco	4.5 x 3.9
9.	Study	2.2 x 3.0
10.	Family	3.7 x 3.0
11.	Principal	4.3 x 4.6
12.	Ensuite	2.0 x 4.7
13.	Bed 2	3.2 x 3.0
14.	Bed 3	3.0 x 3.0
15.	Bath	3.6 x 1.6
16.	Bed 4	3.0 x 3.1
17.	Powder	1.7 x 1.4
18.	Garage	6.5 x 5.9